

Noritake

# PANAVIA Veneer LC

### Light-Cure Formulation for Esthetic Ceramic Restorations





Kuraray Noritake Dental Inc.

www.kuraraydental.com

"PANAVIA<sup>™</sup> Veneer LC" is a light-cure, resin cement with excellent color stability, high wear resistance, provides ample working time, and offers fast and easy clean up.

Indicated for permanent cementation of

- Veneers
- Inlays and onlays with less than 2mm in thickness.\*



\*in case of using "KATANA™ Zirconia" less than 1.2mm, please refer to the Instructions for Use


# CHALLENGING TASK, GREAT SOLUTION

It is possible to reduce the time and effort involved in veneer placement with a cement that supports homogeneous cement application, smooth veneer positioning, easy excess removal, and quick polishing. "PANAVIA<sup>™</sup> Veneer LC" offers all of these features, while giving the clinician all the control thanks to the nano cluster technology.

# NANOCLUSTER TECHNOLOGY

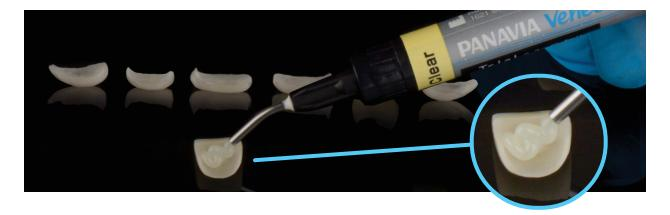
Non-sticky – the resin cement offers an excellent and ideal consistency for easy and secure application across the intaglio surface, as it does not stick to the application tip due to nanocluster filler technology.

Newly developed spherical silica fillers in the cement provide stability and allows for flow when the veneer is seated on the tooth – for easy placement, without drifting or sagging (Figure 1). Cement paste offers a long working time of 160 seconds (200 seconds with "PANAVIA™ V5" Tooth Primer) that facilitates simultaneous placement of multiple veneers.



Spherical silica filler Flow and formability (not runny) combined. Excellent polishability & gloss durability. Nanocluster Filler Reduction of stringing (Good handling).

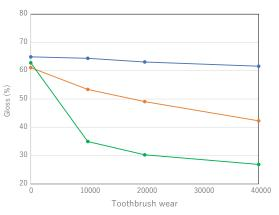
Figure 1: Excellent paste handling – Easy to use Source: Kuraray Noritake Dental Inc.



## HIGHLY ESTHETIC WITH GLOSS RETAINING CEMENT MARGINS

Great polishability and gloss retention – a great polishability and an excellent gloss retention support esthetic margins over time (Figure 2).

Four highly esthetic shades each shade entails individual characteristics that provide, predictable, lifelike results easily. The "PANAVIA™ Veneer LC" matching tryin pastes are from the "PANAVIA™ V5" system. These pastes will provide an accurate simulation of the final appearance of your restorations.



Change in glossiness due to toothbrush abrasion test

Variolink\* Esthetic LC
 RelyX\* Veneer

Toothbrush wear (measured after 40,000 strokes with 250g load, 30 strokes/ minute, 10 wt% toothpaste\*)
Note: Values may vary

depending on measuring

conditions

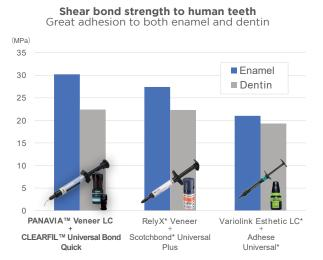
----PANAVIA™ Veneer LC

Figure 2 | Source: Kuraray Noritake Dental Inc. | \* Not a trademark of KURARAY CO., LTD

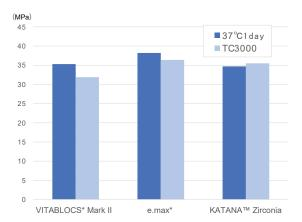


Photos courtesy of Dr. Sergio Arias

## HIGH BOND STRENGTH WITH ORIGINAL MDP MONOMER



Shear bond strength to prosthetic material



Source: Kuraray Noritake Dental Inc. \* Not a trademark of KURARAY CO., LTD

## **CEMENTATION PROCEDURE**

#### **Cementation of Laminate Veneers\* Silica-Based Ceramics**

Clean and dry the tooth surface in the usual manner. "KATANA™ Cleaner" is available to clean the prepared tooth.



**1.** As necessary, trial fit the Laminate Veneer using "PANAVIA™ V5" Try-in Paste, wash and remove.





2. ① Apply hydrofluoric acid (HF), then rinse and dry. ②Apply "CLEARFIL™ CERAMIC PRIMER PLUS" and dry.

3. Apply phosphoric acid (K-ETCHANT Syringe) to the enamel, leave for 10 sec., rinse and dry.



4-1. Apply "PANAVIA™ V5" Tooth Primer, leave for 20 sec. and thoroughly dry with mild air.

or 4-2. Apply "CLEARFIL™ Universal Bond Quick" with rubbing motion. No

waiting time. Then dry

until bond does not move (more than 5 sec.).



5. Dispense cement and fit



6 B-1. Remove the uncured paste with a dental instrument/brush.



7. Light-cure each area and margins.

\*Only for restorations that are less than 2.0 mm thickness and of sufficient translucency



6 A-1. Tack-cure for 1 sec.

6 A-2. Remove excess

with a dental explorer.





#### "PANAVIA™ Veneer LC"

Introductory Kit

- 1x "PANAVIA™ Veneer LC" Cement Paste 0.9g/0.5ml Clear
- 1x "PANAVIA™ V5" Cement Try-in Paste
- 1x "CLEARFIL™ Universal Bond Quick" 1ml
- 1x "CLEARFIL™ CERAMIC PRIMER PLUS" 1ml
- 1x K-ETCHANT Syringe 3ml

20x Needle Tips | 5x Applicator Tips 50x Applicator Brushes | 1x Mixing Dish

#### YOUR CONTACT

#### Kuraray America, Inc.

32 Old Slip Phone Floor 7 Fax New York, NY 10005 E-mail Website www.kuraraydental.com

(800) 879-1676 (888) 700-5200 info@kuraraydental.com





#### 1 x "PANAVIA™ Veneer LC" Cement Refill Paste 2.6g/1.5ml 5x Applicator Tips

#4505-KA (Universal (A2)) #4506-KA (Clear) #4507-KA (Brown (A4)) #4508-KA (White)



#4513-KA "PANAVIA™ Veneer LC" Applicator tip x 20

i

· Before using this product, be sure to read the Instructions for Use supplied with the product. • The specifications and appearance of the product are subject to change without notice.

Printed color can be slightly different from actual color.

"PANAVIA" and "CLEARFIL" are registered trademarks or trademarks of KURARAY CO., LTD. "KATANA" is a registered trademark or trademark of NORITAKE CO. LIMITED







